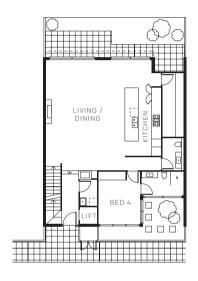
# Residence 2



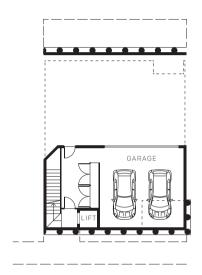
#### Ground



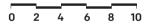
### First Floor



#### **Basement**







## Area summary


TOTAL	363.1	SQM
FIRST FLOOR / BALCONY	128.2	SQM
COURTYARD	49.2	SQM
GROUND FLOOR	124.0	SQM
BASEMENT	61.7	SQM







#### Overview



#### Area note

GROSS AREAS ARE CALCULATED FROM THE CENTRELINE OF COMMON WALLS AND THE OUTSIDE FACE OF EXTERNAL WALLS BASED ON THE PROPERTY COUNCIL OF AUSTRALIA METHOD OF MEASUREMENT (BALCONY AND TERRACE AREAS ARE NOT INCLUDED) / NET INTERNAL AREAS ARE CALCULATED FROM THE INSIDE FACE OF PERIMETER WALLS (BALCONY AND TERRACE AREAS ARE NOT INCLUDED) / ALL VALUES ARE APPROXIMATE AND MAY VARY DURING THE DESIGN DEVELOPMENT AND CONSTRUCTION PHASES